

NTENNAS™ CIRCULAR POLARISED UNDERBELT ANTENNA SlimLine - A6011

ABOUT TIMES-7

Pushing the boundaries of RFID technology worldwide Times-7 are leaders in RFID antenna design and manufacture. Our patented award winning UHF antennas meet the needs of virtually any industry application; providing customers with fast accurate tracking of products, assets & people; empowering organizations to transform processes & reduce costs.

Our SlimLine range of antennas is unique in the RFID industry; offering high levels of performance & durability in an aesthetically superior form.

Proven in a diverse & growing range of markets, applications include retail & customer interaction, conference & people tracking, race timing, baggage handling, and logistic & supply chain asset management.


Times-7 29 Railway Avenue Lower Hutt 5010 New Zealand

NEW ZEALAND P: +64 4 974 6566

USA/CANADA P: +1 408 769 5025

E: info@times-7.com

www.times-7.com



Ultra-low profile circular polarised antenna

Especially suited for airport conveyor belts

Industry leading accuracy rates

Just 12 mm / 0.5 in. thick

Typical applications:
Airport baggage handling systems
& any conveyor belt-based application

The SlimLine A6011

Part of the SlimLine range of airport antennas, the A6011 is a flat panel antenna array especially suited to conveyor belt-based UHF RFID applications. Encased in an ultra-low profile UHMWPE (Ultra-High Molecular Weight Polyethylene) radome, the A6011 is designed for continuous 24x7 operation in environments where downtime is not an option.

At just 12 mm / 0.5 in. thick, and designed for quick and easy installation, the A6011 is the ideal choice for airport baggage handling systems, or any conveyor belt-based application.

The A6011 underbelt antenna is now available in three different sizes. For more details, please refer to the physical specifications.





CIRCULAR POLARISED UNDERBELT ANTENNA SlimLine - A6011

Specifications

Physical / Environmental Specifications

	A6011 (1200mm)	A6011 (1000mm)	A6011 (800mm)		
Dimensions (L x W x D):	1200 mm x 600 mm x 12 mm	1000 mm x 800 mm x 12 mm	800 mm x 800 mm x 12 mm		
	48 in. x 24 in. x 0.5 in.	39 in. x 31 in. x 0.5 in.	31 in. x 31 in. x 0.5 in.		
Weight:	7 kg / 15.4 lbs.	8.5 kg / 18.7 lbs	8.0 kg / 18.0 lbs		
Radome Material:	3 mm UHMWPE (Ultra-High Molecular Weight Polyethylene)				
Environmental Rating:	IP54				
Operating / Storage	0° to +50°C / -30° to +60°C				
Temperature:	+32F° to +122°F / -22° to +140°F				
Mounting:	Affixed directly onto conveyor frame (under conveyor belt)				
Connector type / position:	SMA female side fly lead (300 mm / 11.8 in.)				

Electrical Specifications

	A6011 (1200mm)	A6011 (1000mm)	A6011 (800mm)		
Frequency Range:	865 – 868 MHz / 902-928 MHz				
Polarization:	Circular				
Far-field Gain:	11dBic	10 dBiC	10 dBiC		
Far-field 3dB beamwidth:	60Deg / 22Deg	70 Deg / 25 Deg	70 Deg / 25 Deg		
Axial Ratio	2dB (Typical)				
VSWR	2 typical	1.8 typical	1.8 typical		
Front to back ratio:	> -22dB	> -20dB	> -20dB	•	
Read zone above belt:	≤ 900 mm				
Read zone across belt:	≤ 1200 mm	≤ 1000 mm	≤ 180 mm		
Nominal Impedance:	50 Ω				
Anti-static protection:	Yes (Earthing cable, static dissipative radome)				
Maximum Input Power:	3 W				





ANTENNAS™ CIRCULAR POLARISED UNDERBELT ANTENNA SlimLine - A6011

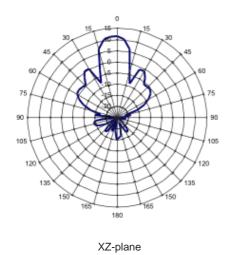
Ordering Information

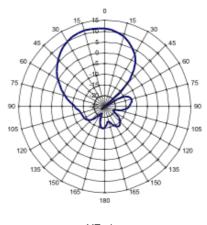
(please quote both product code & part no.)

Product Code	Band	Part No.
A6011 (1200 mm)	ETSI 864-868 MHz	70730
	FCC 902-928 MHz	70731
A6011 (1000 mm)	ETSI 864-868 MHz	71892
	FCC 902-928 MHz	71919
A6011 (800 mm)	ETSI 864-868 MHz	71891
	FCC 902-928 MHz	71906
Cable Accessories	Cable Type	Part No.
Cable 2 m, SMA to RPTNC	LMR 195 / 240	71436 / 71782
Cable 4 m, SMA to RPTNC	LMR 195 / 240	71437 / 71784
Cable 8 m, SMA to RPTNC	LMR 195 / 240	71438 / 71788

Electric Field Radiation Patterns

A6011 (1200 mm)







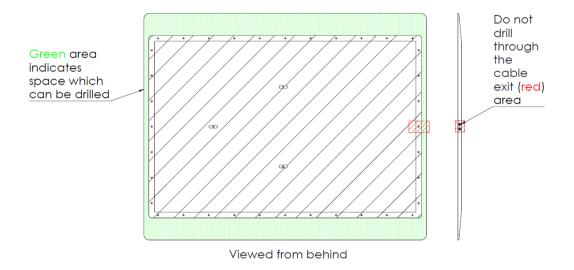




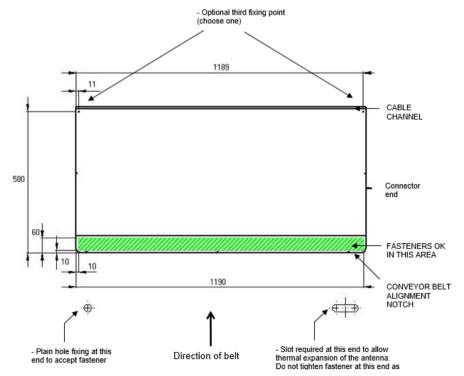
CIRCULAR POLARISED UNDERBELT ANTENNA SlimLine - A6011

Mounting information: (for more detailed mounting information, please contact info@times-7.com)

The following drawing indicates the drill area for the A6011 800 mm and 1000 mm.

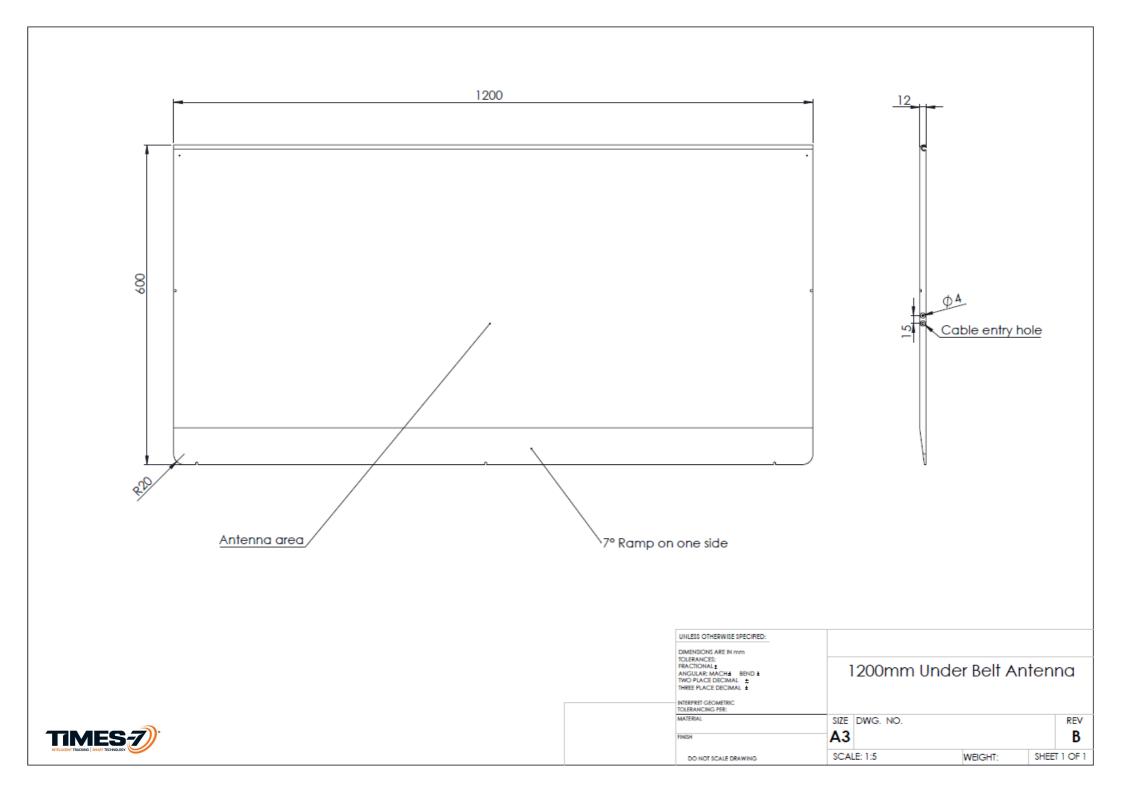


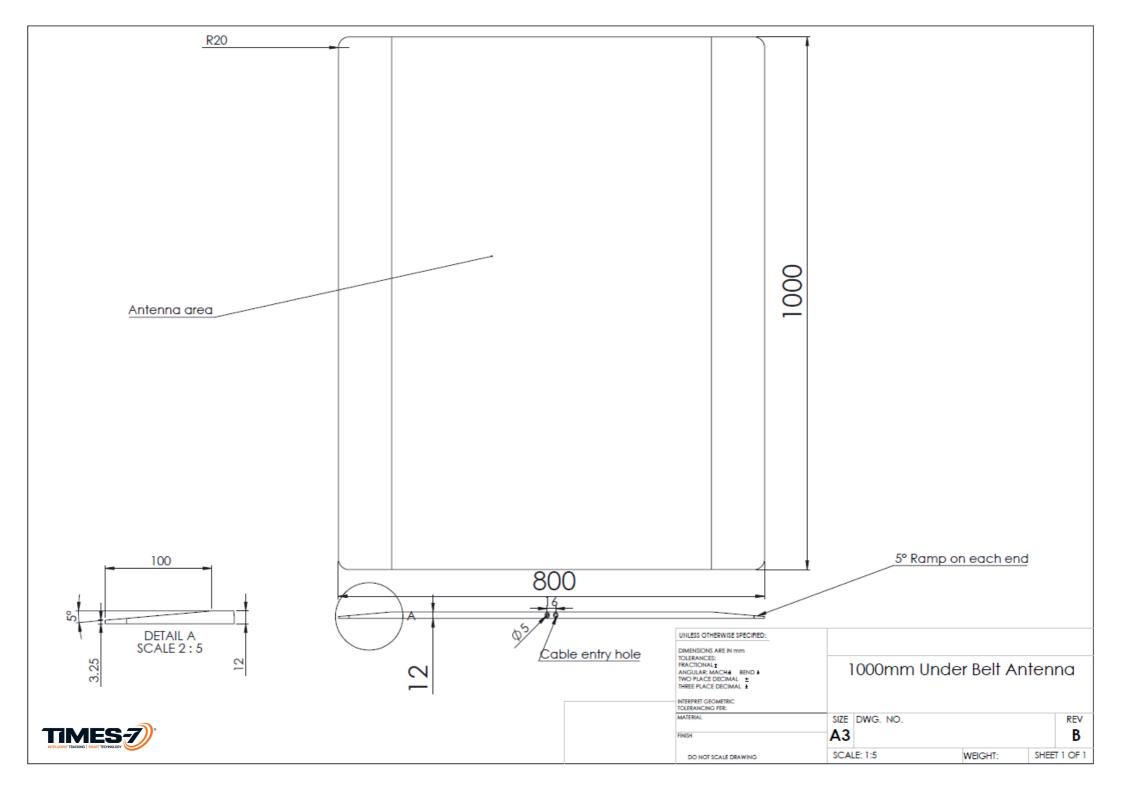
Mounting information for the A6011 1200 mm.

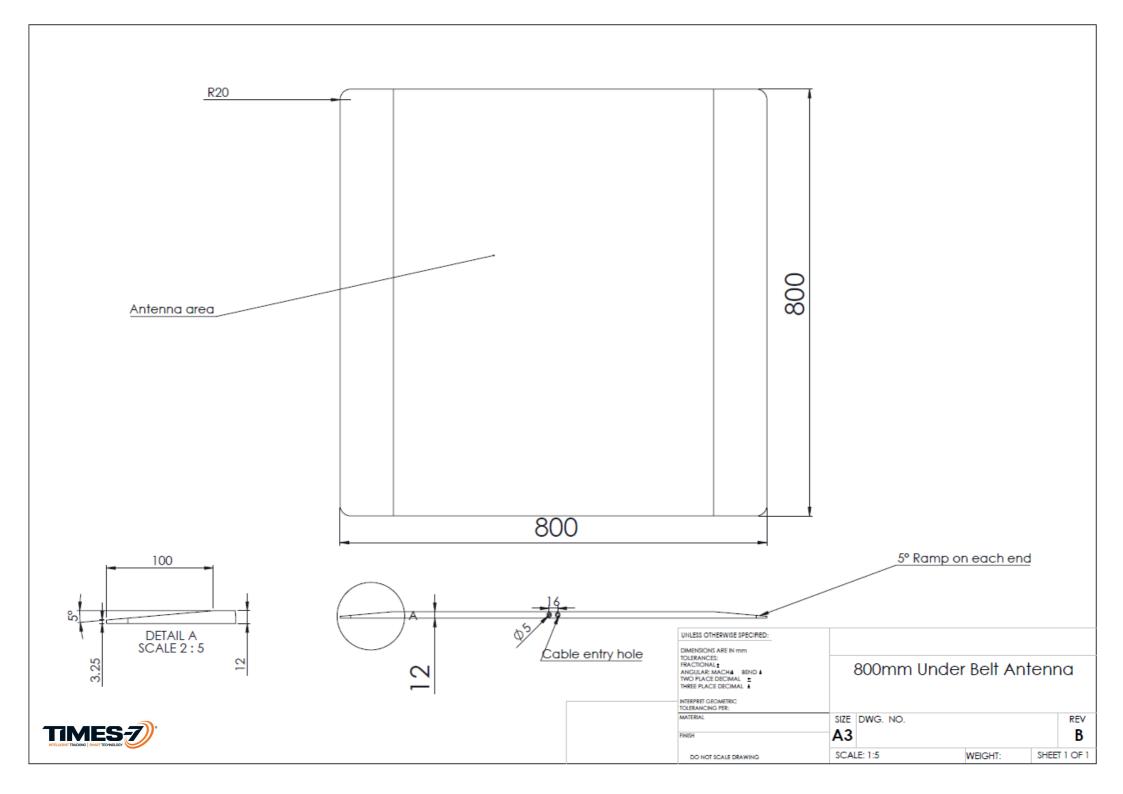


Preferred fastening area on the underbelt antenna is marked with hatched lines and green shading. Two attachment points are provided on the other side of the antenna, but only one can be used at any one time to allow for thermal expansion of the underbelt antenna housing. Alignment notches for the conveyor and cable channels for routing are also shown.











UHF ANTENNA SlimLine - A8065 Combo

Applications

Airport Portal:

The A6011 Underbelt Antenna combined with the A6020 Conveyor Portal Antenna is perfect for airport baggage handling and provides industry leading accuracy rates. It can easily be installed into existing airport infrastructure.

For more information, please contact info@times-7.com.



OUR GLOBAL NETWORK

Constantly increasing market reach and influence in the global RFID industry, Times-7's international support spans The Americas, Europe, and Asia Pacific regions through our distributor, authorized reseller and integrated solutions provider network.

Times-7 Research Ltd 29 Railway Avenue Lower Hutt 5010 New Zealand

> NEW ZEALAND P: +64 4 974 6566

USA/CANADA P: +1 408 769 5025

E: info@times-7.com

www.times-7.com

The technical data contained in this publication is not a guarantee for which Times-7 Research Ltd assumes legal accountability. It is indicative of typical performance, and if required should be relied on for specific applications only after due verification.

All technical data, specifications and other information contained herein are deemed to be the proprietary intellectual property of Times-7 Research Ltd. No reproduction, copy or use thereof may be made without the express written consent of Times-7 Research Ltd.

Datasheet v1 2

